
The Interior Designer's Guide to Pricing, Estimating, and Budgeting



The Interior Designer's Guide to Pricing, Estimating, and Budgeting

★ ★ ★ ★ ★ 4.1 out of 5
Language : English
File size : 2758 KB
Text-to-Speech : Enabled
Screen Reader : Supported
Enhanced typesetting : Enabled
Word Wise : Enabled
Print length : 295 pages



Are you an interior designer who is struggling to price your services, estimate your costs, and budget your projects? If so, then this guide is for you.

This comprehensive guide will teach you everything you need to know about pricing, estimating, and budgeting for your interior design business. We will cover the following topics:

- How to price your services
- How to estimate your costs
- How to budget your projects
- Common mistakes to avoid

Best practices for pricing, estimating, and budgeting

How to Price Your Services

The first step to pricing your services is to understand your costs. This includes the cost of your materials, labor, and overhead. Once you know your costs, you can start to develop a pricing strategy.

There are a few different pricing models that you can use. The most common model is the cost-plus model. This model simply adds a markup to your costs to determine your price.

Another pricing model is the value-based model. This model takes into account the value that you provide to your clients. When using this model, you will need to consider factors such as your experience, your reputation, and the scope of your project.

No matter which pricing model you choose, it is important to be consistent with your pricing. You should also be prepared to negotiate with your clients.

How to Estimate Your Costs

Once you have a pricing strategy in place, you need to start estimating your costs. This will help you to ensure that you are making a profit on your projects.

There are a few different ways to estimate your costs. The most common method is to use a cost spreadsheet. This spreadsheet will list all of the costs associated with your project, including the cost of materials, labor, and overhead.

Another way to estimate your costs is to use a software program. There are a number of different software programs available that can help you to estimate your costs. These programs can be very helpful, especially if you are working on a large project.

No matter which method you choose, it is important to be as accurate as possible when estimating your costs. The more accurate your estimates are, the more profitable your business will be.

How to Budget Your Projects

Once you have estimated your costs, you need to start budgeting your projects. This will help you to track your expenses and ensure that you are not overspending.

There are a few different ways to budget your projects. The most common method is to use a budgeting template. This template will list all of the costs associated with your project, as well as the amount of money that you have budgeted for each cost.

Another way to budget your projects is to use a software program. There are a number of different software programs available that can help you to budget your projects. These programs can be very helpful, especially if you are working on a large project.

No matter which method you choose, it is important to be disciplined with your budgeting. The more disciplined you are, the more successful your interior design business will be.

Common Mistakes to Avoid

There are a few common mistakes that interior designers make when pricing, estimating, and budgeting. These mistakes can lead to lost profits and unhappy clients.

Here are a few of the most common mistakes to avoid:

- Underpricing your services
- Overestimating your costs
- Underestimating your time
- Not budgeting for unexpected expenses
- Not tracking your expenses

By avoiding these common mistakes, you can set your interior design business up for success.

Best Practices for Pricing, Estimating, and Budgeting


In addition to avoiding the common mistakes, there are a few best practices that you can follow to ensure that you are pricing, estimating, and budgeting your projects accurately.

Here are a few of the best practices to follow:

- Develop a pricing strategy
- Estimate your costs accurately
- Budget your projects carefully
- Track your expenses

Review your pricing, estimating, and budgeting practices regularly

By following these best practices, you can ensure that you are pricing, estimating, and budgeting your projects



The Interior Designer's Guide to Pricing, Estimating, and Budgeting


★★★★★★ 4.1 out of 5
Language : English
File size : 2758 KB
Text-to-Speech : Enabled
Screen Reader : Supported
Enhanced typesetting: Enabled
Word Wise : Enabled
Print length : 295 pages





My Growth Thus Far As An Artist: A Journey of Self-Discovery and Artistic Expression

Art has always been a part of my life. As a child, I would spend hours drawing and painting, lost in my own world of imagination. As I grew...



In Search of Ramsden and Car: Unveiling the Unsung Heroes of Scientific Precision

Document In the annals of scientific history, the names Ramsden and Car may not immediately resonate with the same familiarity as towering figures like Newton or...